

DAY GALLERY

From The Ground Up

Olivia Shimeld + Morgan Shimeld

CATALOG

8 - 24 April 2023

Meet the Artist

Please join us Saturday 8th April 2pm

From The Ground Up

Husband and wife full time artists, Morgan and Olivia Shimeld moved to the Blue Mountains from the inner west 6 years ago for the lifestyle. To raise their family close to nature, have more space for home studios and to be involved with the artistic Blue Mountains community.

Morgan is a sculptor and Olivia is a painter, their materials and styles are vastly different. Morgan works in bronze and steel, Olivia in acrylic, aerosol and oil.

For the first time husband and wife artists will be showing together in an exhibition titled From The Ground Up at Day Gallery in Blackheath. Tying their different bodies of work together with the themes of heavy to light, earth, rock and sky.


Morgan's heavy, minimalist abstract geometric bronze sculptures, grounded and earthy juxtaposed with his lightweight wire Cube Formation sculptures which float from the walls casting shadows. Hung together with wife Olivia's vibrant landscape paintings, capturing the essence of the local Blue Mountains environment, with sweeping views and clear aqua / teal skies as well as her end of the day pink / orange sunset works, misty and immersive, some with shadowed trees and some with silhouetted birds flying through.

Olivia + Morgan Shimeld

April 2023



Olivia Shimeld



Castle Head From Solitary

Acrylic on Belgian linen 101 x 101 cm Tasmanian Oak shadow box frame

\$2,600





Walk To Golf Point

Acrylic on Belgian linen 90 x 90 cm Tasmanian Oak shadow box frame

\$ 2,200

Olivia's works are simultaneously considered and spontaneous, producing bold and bright windows into her mind. Her practice of layering colour and texture creates wonderfully rich works, reflecting the great joy the act of painting brings to the artist.



Afternoon Picnic At Landslide 2

Acrylic on Belgian linen 90 x 90 cm Tasmanian Oak shadow box frame

\$2,200





Afternoon Picnic At Landslide

Acrylic on Belgian linen 90 x 90 cm Tasmanian Oak shadow box frame

\$2,200 SOLD



Pool Of Siloam

Acrylic & oil on Belgian linen 76 x 76 cm Tasmanian Oak shadow box frame



Olivia in her studio

Working on 'The Pool Of Siloam'



Sunset With Trees 1

Acrylic & oil on Belgian linen 90 x 120 cm Tasmanian Oak shadow box frame

\$2,600 SOLD





Sunset With Trees 2

Acrylic & oil on Belgian linen 90 x 120 cm Tasmanian Oak shadow box frame

\$2,600



Solitary Rock Shelf

Acrylic on Belgian linen 61 x 91 cm Tasmanian Oak shadow box frame



On The Way Up Solitary

Acrylic on linen 61 x 91 cm Tasmanian Oak shadow box frame





On the Way Up Solitary (small)

Acrylic on canvas 46 x 60 cm Tasmanian Oak shadow box frame



Cloud Sky With Black Cockatoos 1

Acrylic & oil on Belgian linen 90 x 120 cm Tasmanian Oak shadow box frame

\$2,600





Cloud Sky With Black Cockatoos 2

Acrylic & oil on linen 90 x 120 cm Tasmanian Oak shadow box frame


\$2,600



Cloud Sky Medium 1

Acrylic & oil on Belgian linen 70 x 70 cm Tasmanian Oak shadow box frame





Cloud Sky Large 2

Acrylic & oil on Belgian linen 70 x 120 cm Tasmanian Oak shadow box frame

\$2,300



Cloud Sky Large 3

Acrylic & oil on Belgian linen 90 x 90 cm Tasmanian Oak shadow box frame

\$2,200



Mount Solitary Rock

Acrylic on Belgian linen 76 x 76 cm Tasmanian Oak shadow box frame



Leura Walk (Medium)

Acrylic on Belgian linen 70 x 70 cm Tasmanian Oak shadow box frame

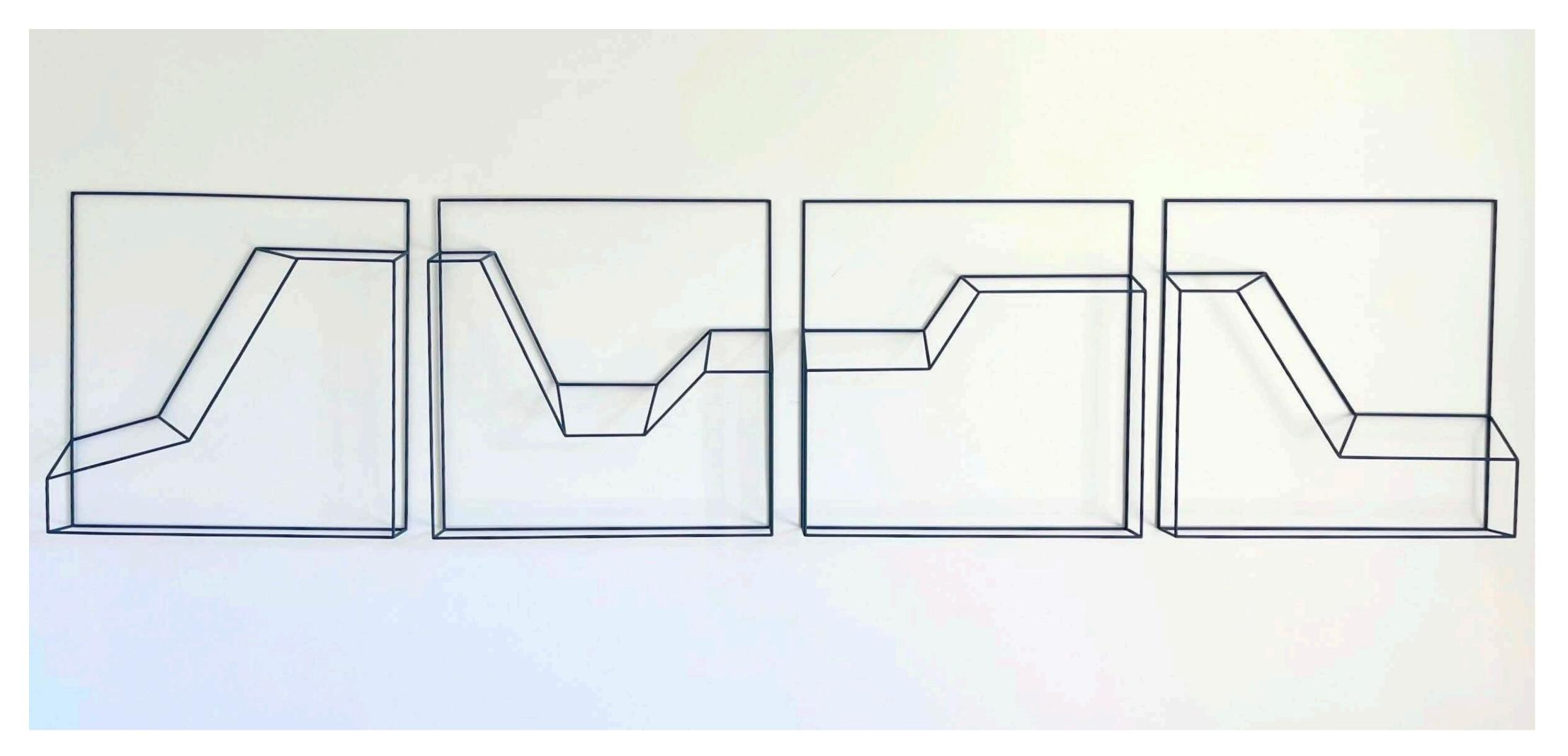


In Situ



Morgan Shimeld





Mountain

Mild steel, dark /grey blue enamel 50 x 210 x 7cm

\$2,800



Fold

Bronze, honey patina 30 x 34 x 50 cm

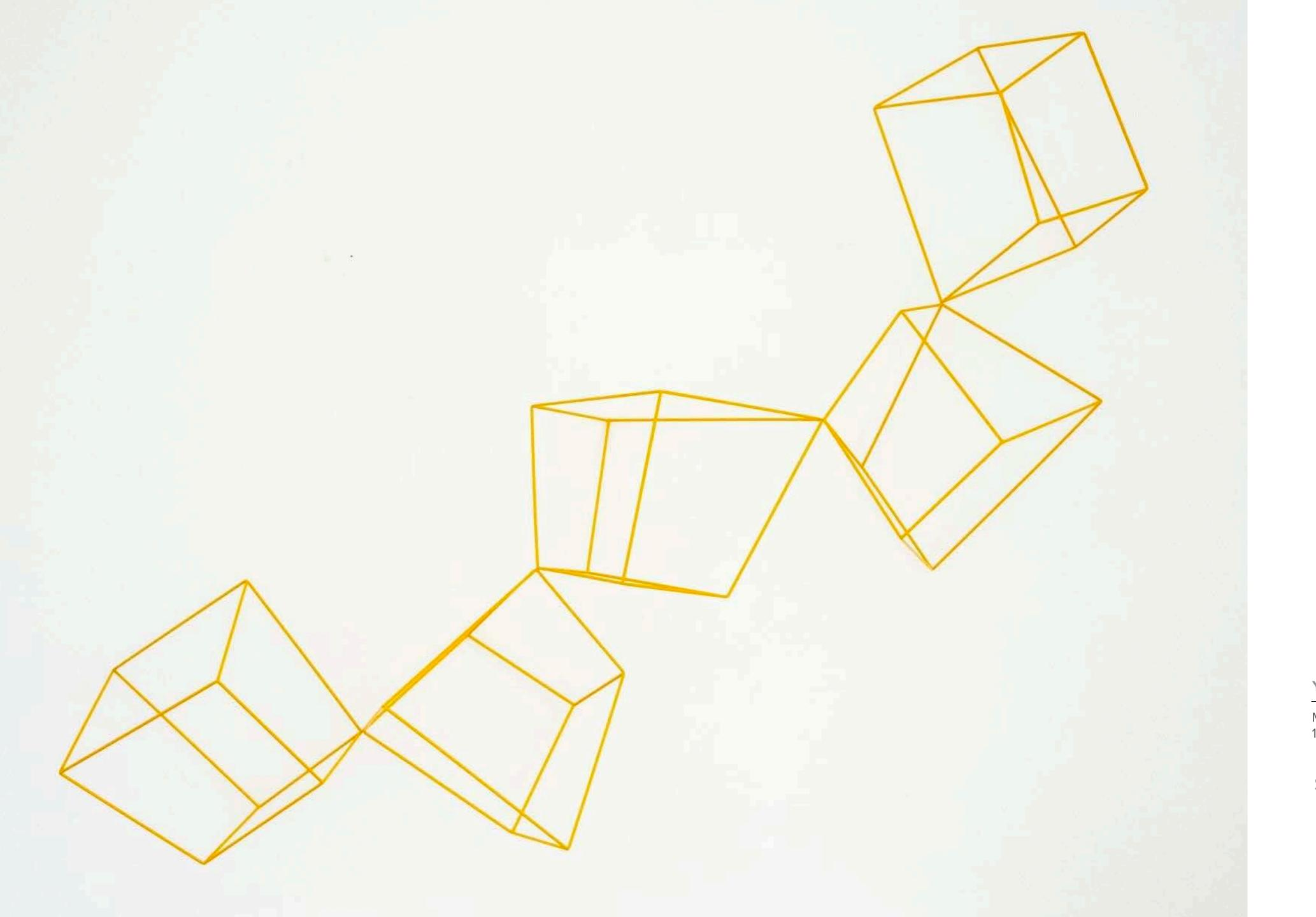
\$ 6,600



Abstract Construct Bronze

Bronze, honey patina 50 x 50 x 25 cm

\$8,800



Yellow Cube Formation

Mild steel, enamel 135 x 40 x 125 cm





Triplex (medium)

Bronze, black patina 100 x 73 x 40 cm

\$ 18,000



Parallax

Blue, Mild steel, powder coated 35 x 33 x 24 cm

\$8,800



Crossover


Bronze, black patina 90 x 58 x 75 cm

\$ 18,000

Morgan Shimeld's work is primarily concerned with the complex arrangement of abstracted minimalist forms.

He works intuitively in a creative and meditative process, striving to find a natural sense of strength and balance in his work.

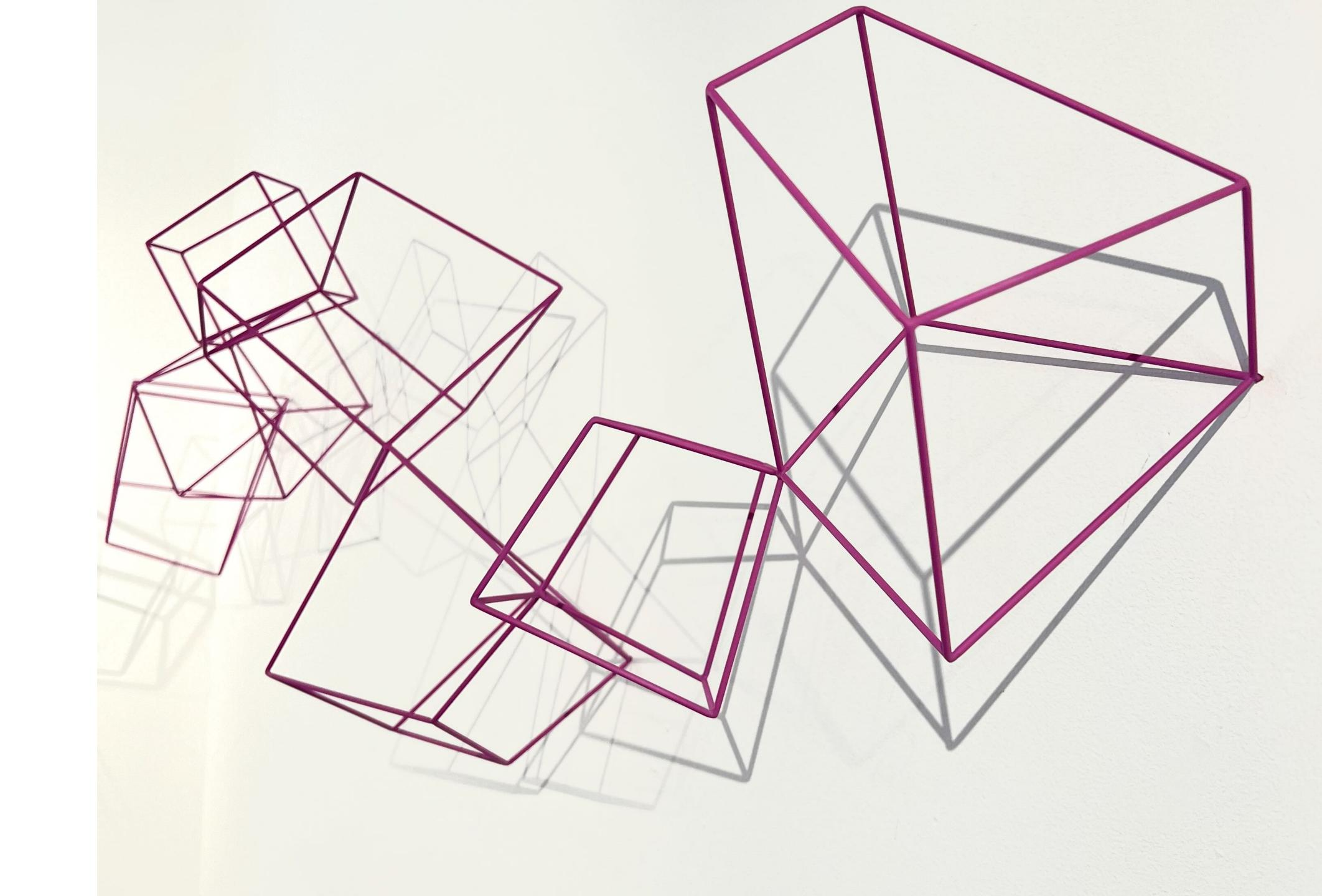




Green Cube Formation

Mild steel, enamel 120 x 40 x 19 cm


\$ 1,500




Pink Cube Formation

Mild steel, enamel 130 x 26 x 27 cm

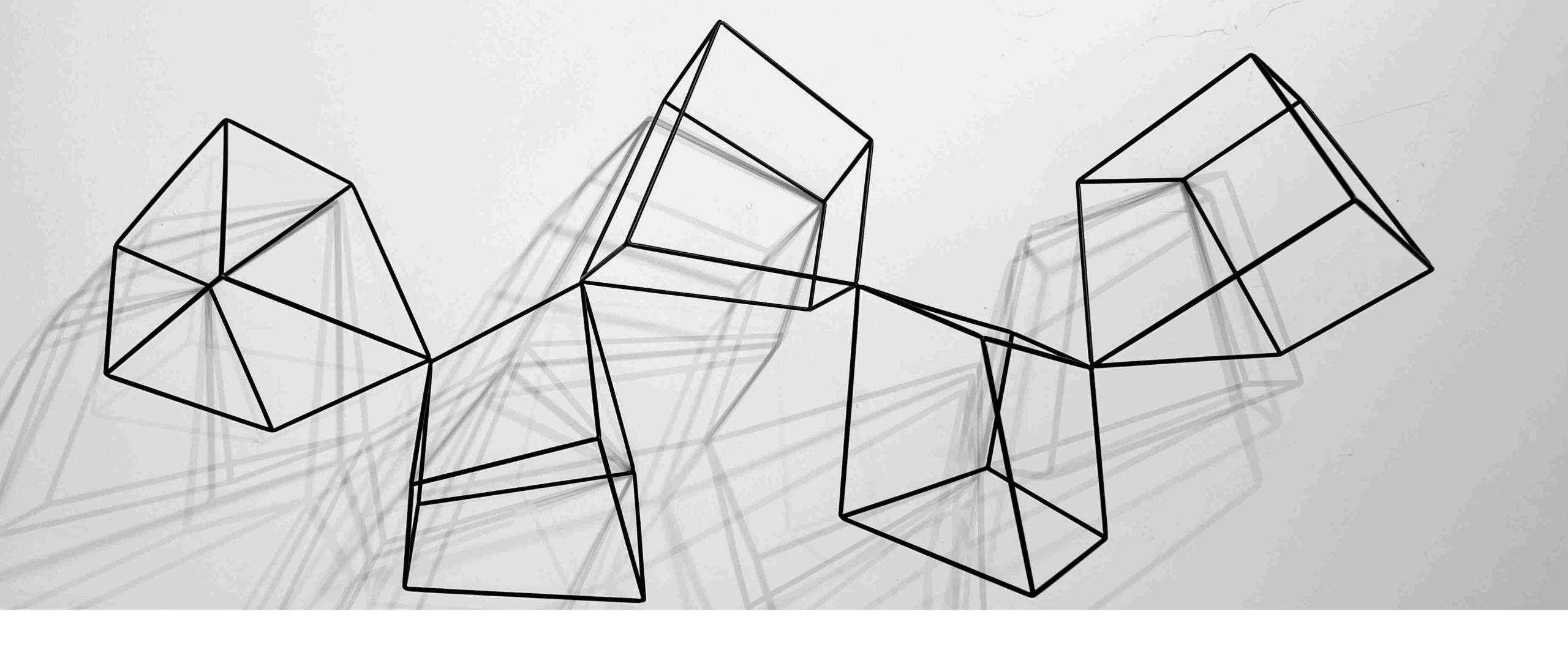
\$ 1,600





Grey Cube Formation

Mild steel, enamel 140 x 50 x 21.5 cm



Black Cube Formation


Mild steel, enamel 95 x 40 x 20 cm



Vertex

Bronze, black patina 43 x 44 x 25 cm

\$ 8,800

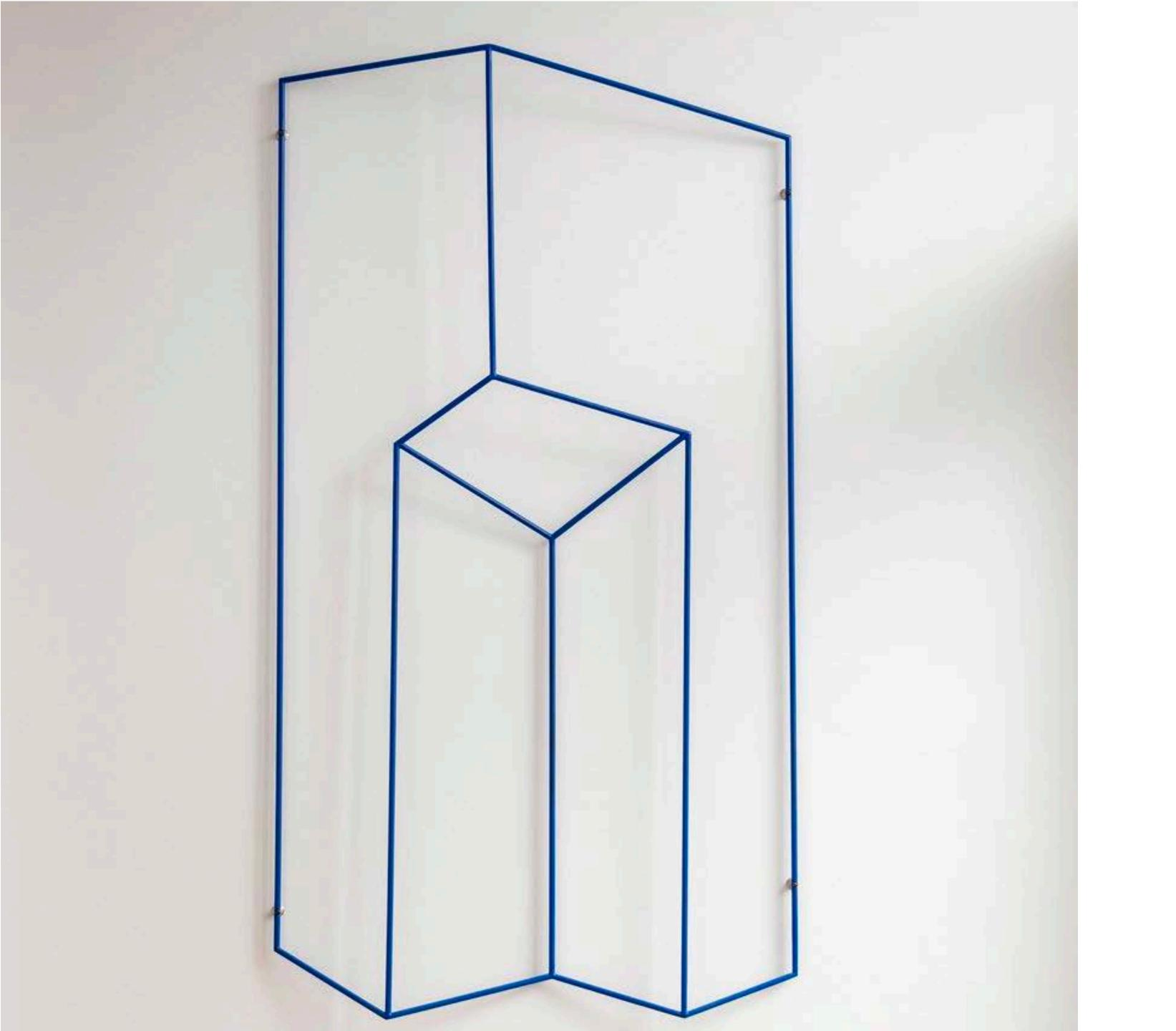


Bronze, grey patina 48 x 90 x 50 cm

\$ 18,000


Morgan's sculptures are characterised by attention to structure and form, hold a powerful presence while maintaining a subtle quality of understated elegance.





Vertical Relief


Blue, Mild steel, powder coated 125 x 70 x 5 cm



Vertical Relief

Red, mild steel, powder coated 125 x 70 x 5 cm

\$ 1,800



Cube Formations In Situ



DAY GALLERY

CONTACT

Helen Day 0424 842 294 Vince Day 0404 930 120

ONLINE

info@daygallery.art www.daygallery.com.au

ADDRESS

27-29 Govetts Leap Road Blackheath NSW 2785

HOURS

Friday 11am - 4pm Saturday & Sunday 11am - 5pm

Or by appointment

